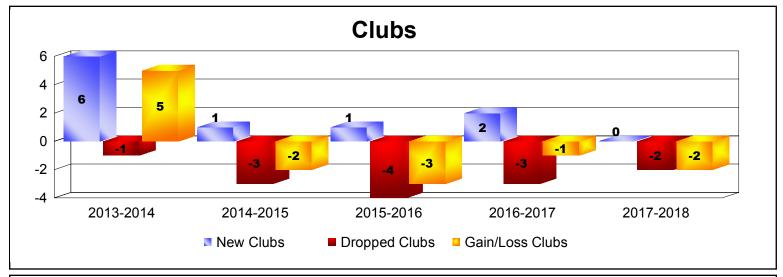
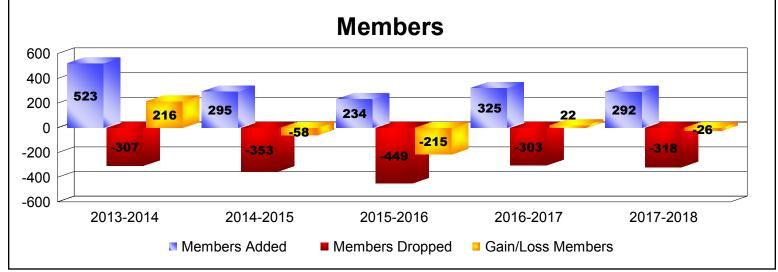
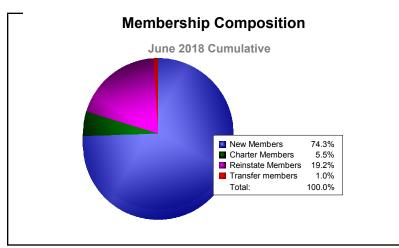
District 4 L2

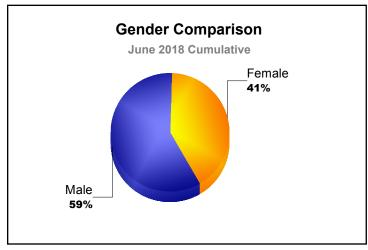
As of June 2018 Cumulative

Year	New Clubs	Dropped Clubs	Gain/ Loss Clubs	New Members	Charter Members	Reinstate Members	Transfer Members	Total Member Added	Total Members Dropped	Gain/ Loss Members
2013-2014	6	-1	5	271	239	10	3	523	-307	216
2014-2015	1	-3	-2	224	33	12	26	295	-353	-58
2015-2016	1	-4	-3	150	61	15	8	234	-449	-215
2016-2017	2	-3	-1	216	46	57	6	325	-303	22
2017-2018	0	-2	-2	217	16	56	3	292	-318	-26
Average	2	-3	-1	216	79	30	9	334	-346	-12









MBR0065 Page 1 of 1 8/27/2018 9:20:55AM